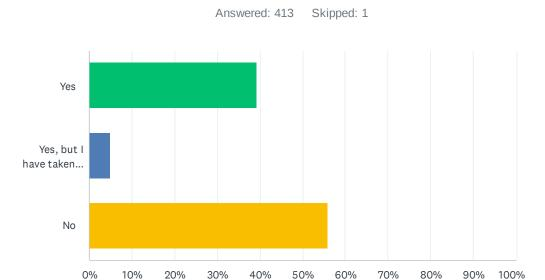
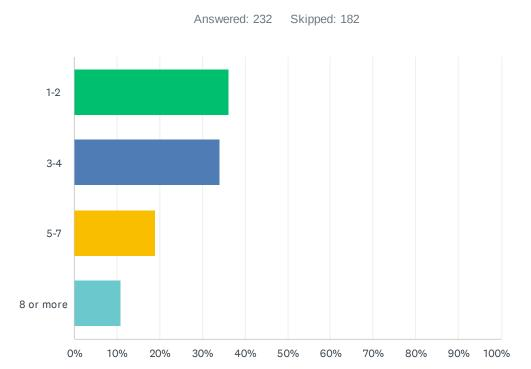
# Q1 Is this year your first year at AC? (Do not count dual credit classes in your response.)



ANSWER CHOICES	RESPONSES	
Yes	39.23%	162
Yes, but I have taken college classes at another college	4.84%	20
No	55.93%	231
TOTAL		413

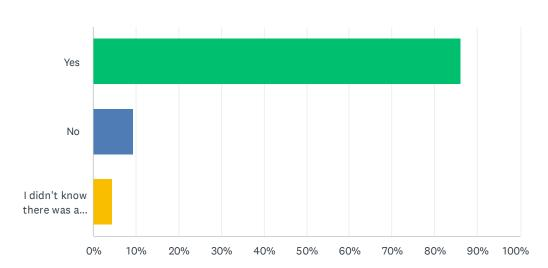
# Q2 Approximately how many semesters (fall, spring, and/or summer) have you completed at AC?



ANSWER CHOICES	RESPONSES	
1-2	36.21%	84
3-4	34.05%	79
5-7	18.97%	44
8 or more	10.78%	25
TOTAL		232

#### Q3 Did you attend in-person student orientation or complete the student online orientation?

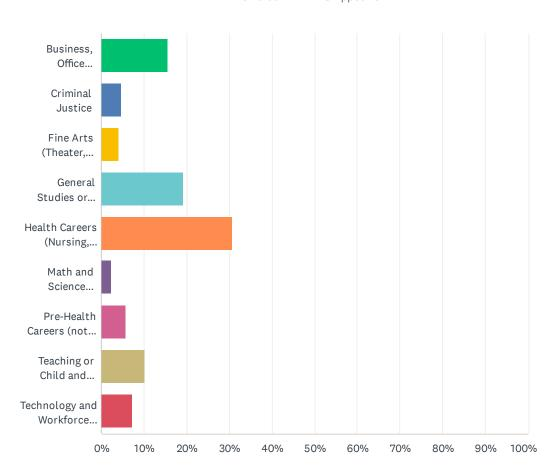




ANSWER CHOICES	RESPONSES	
Yes	86.19%	156
No	9.39%	17
I didn't know there was a student orientation	4.42%	8
TOTAL		181

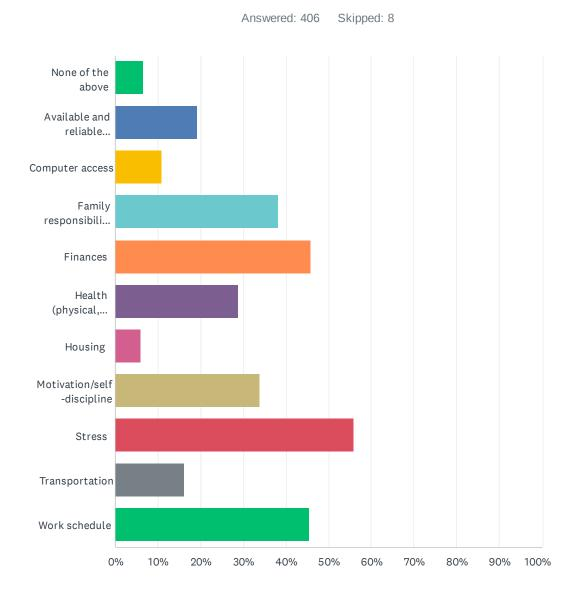
#### Q4 What is your area of study?

Answered: 411 Skipped: 3



ANSWER CHOICES	RESPONSES	3
Business, Office Administration, or Real Estate	15.57%	64
Criminal Justice	4.62%	19
Fine Arts (Theater, Music, etc.)	4.14%	17
General Studies or Multidisciplinary Studies	19.22%	79
Health Careers (Nursing, Surgical Technology, etc.)	30.66%	126
Math and Science (Biology, Engineering, etc.)	2.43%	10
Pre-Health Careers (not accepted into a program yet)	5.84%	24
Teaching or Child and Family Development	10.22%	42
Technology and Workforce (Welding, Electronics, Diesel Mechanics, etc.)	7.30%	30
TOTAL		411

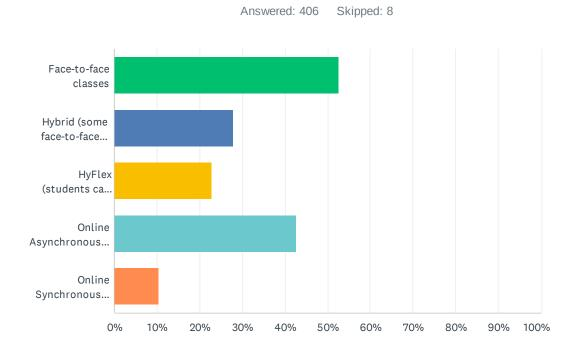
# Q5 Which of these challenges to your student success do you anticipate this year? (Check all that apply.)



#### Student Needs Assessment Fall 2023

ANSWER CHOICES	RESPONSES	
None of the above	6.65%	27
Available and reliable internet access	19.21%	78
Computer access	10.84%	44
Family responsibilities	38.18%	155
Finances	45.81%	186
Health (physical, mental, and/or emotional)	28.82%	117
Housing	5.91%	24
Motivation/self-discipline	33.99%	138
Stress	55.91%	227
Transportation	16.26%	66
Work schedule	45.32%	184
Total Respondents: 406		

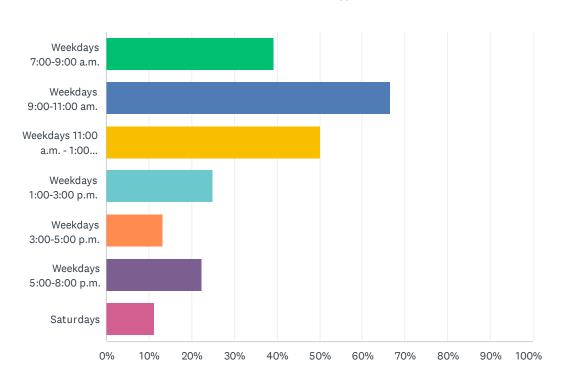
# Q6 Which modalities (methods of instruction) do you prefer for your classes? (Select all that apply.)



ANSWER CHOICES	RESPON	ISES
Face-to-face classes	52.71%	214
Hybrid (some face-to-face meetings as well as required online work)	27.83%	113
HyFlex (students can choose to attend in person, online, or watch a recording of any class meeting)	22.91%	93
Online Asynchronous (students complete coursework at a day and time convenient for them with no required meeting)	42.61%	173
Online Synchronous (students and the instructor are logged on at a specific time for instruction)	10.34%	42
Total Respondents: 406		

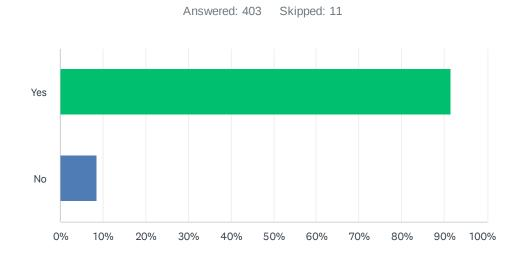
### Q7 Which of the following schedules are best for you for face-to-face, hybrid, or synchronous online classes? (Select all that apply.)





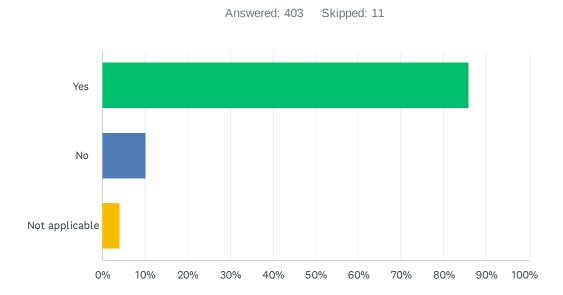
ANSWER CHOICES	RESPONSES	
Weekdays 7:00-9:00 a.m.	39.34%	107
Weekdays 9:00-11:00 am.	66.54%	181
Weekdays 11:00 a.m 1:00 p.m.	50.00%	136
Weekdays 1:00-3:00 p.m.	25.00%	68
Weekdays 3:00-5:00 p.m.	13.24%	36
Weekdays 5:00-8:00 p.m.	22.43%	61
Saturdays	11.40%	31
Total Respondents: 272		

### Q8 Were you able to register for classes in your preferred modality (online, face-to-face, etc.) for the fall 2023 semester?



ANSWER CHOICES	RESPONSES	
Yes	91.56%	369
No	8.44%	34
TOTAL		403

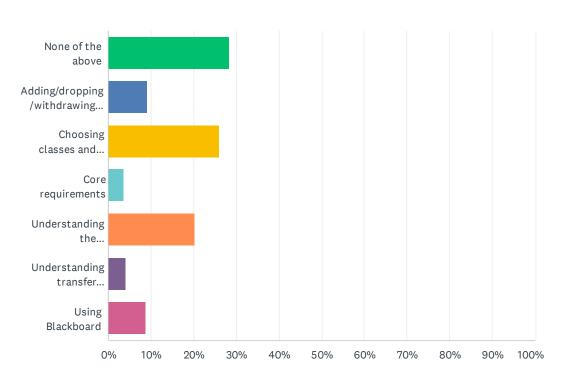
# Q9 Were you able to register for classes on the day and at the time you preferred for the fall 2023 semester?



ANSWER CHOICES	RESPONSES	
Yes	85.86%	346
No	10.17%	41
Not applicable	3.97%	16
TOTAL		403

# Q10 Which of the following did you MOST need help with when registering at AC this year?

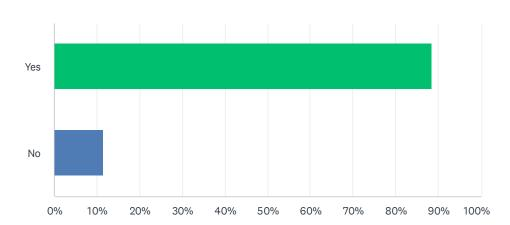




ANSWER CHOICES	RESPONSES	
None of the above	28.28%	112
Adding/dropping/withdrawing from classes	9.09%	36
Choosing classes and registering	26.01%	103
Core requirements	3.54%	14
Understanding the requirements for my degree/pathway	20.20%	80
Understanding transfer requirements	4.04%	16
Using Blackboard	8.84%	35
TOTAL		396

#### Q11 Did you receive this help from AC?

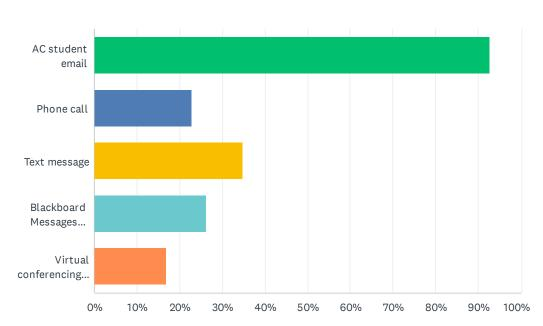




ANSWER CHOICES	RESPONSES	
Yes	88.58%	256
No	11.42%	33
TOTAL		289

### Q12 How do you prefer to communicate with your instructors? (Select all that apply.)

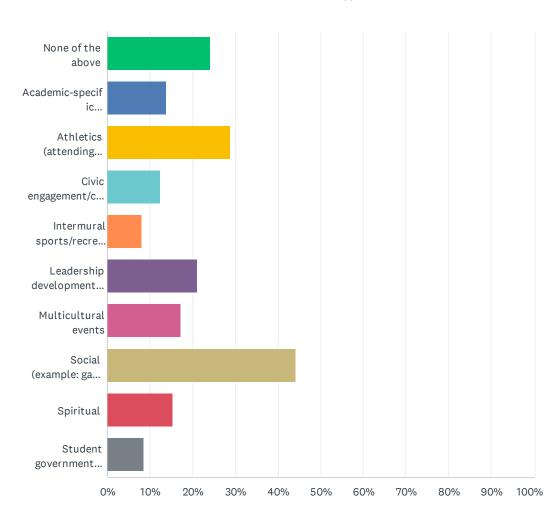




ANSWER CHOICES	RESPONSES	
AC student email	92.75%	371
Phone call	22.75%	91
Text message	34.75%	139
Blackboard Messages (messaging system inside Blackboard)	26.25%	105
Virtual conferencing tool (Google Meet, Zoom, etc.)	16.75%	67
Total Respondents: 400		

#### Q13 Which types of activities/organizations interest you the most?



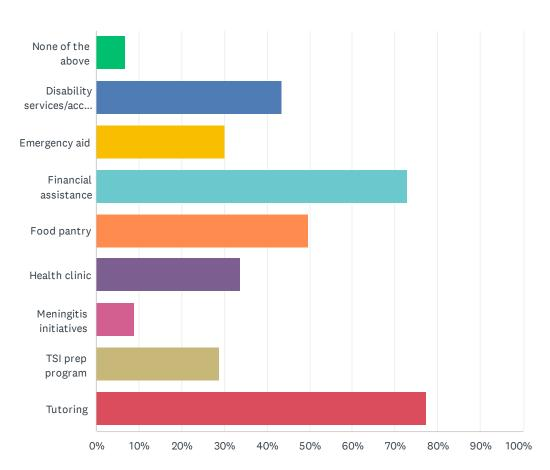


#### Student Needs Assessment Fall 2023

ANSWER CHOICES	RESPONSES	
None of the above	23.99%	95
Academic-specific club/organization (example: Math Club)	13.89%	55
Athletics (attending college games)	28.79%	114
Civic engagement/community service	12.37%	49
Intermural sports/recreational sports	8.08%	32
Leadership development (example: interview preparation, resume workshops, etc.)	21.21%	84
Multicultural events	17.17%	68
Social (example: game nights, movie nights, etc.)	44.19%	175
Spiritual	15.40%	61
Student government (helping solve problems for the student body as a whole)	8.59%	34
Total Respondents: 396		

# Q14 Which AC services had you heard of before today? (Select all that apply.)





ANSWER CHOICES	RESPONSES	
None of the above	6.92%	27
Disability services/accommodations	43.59%	170
Emergency aid	30.00%	117
Financial assistance	72.82%	284
Food pantry	49.74%	194
Health clinic	33.59%	131
Meningitis initiatives	8.97%	35
TSI prep program	28.72%	112
Tutoring	77.44%	302
Total Respondents: 390		

# Q15 To be awarded 10,000 points for completing this survey, please provide your name and student ID number.

Answered: 387 Skipped: 27

ANSWER CHOICES	RESPONSES	
First name	100.00%	387
Last name	99.74%	386
	0.00%	0
	0.00%	0
	0.00%	0

#### Q16 ID Number

Answered: 385 Skipped: 29